

Thriving Communities Grantmaking Program EPA Region 10

How to Navigate the Fluxx Grants Management Platform October 10, 2024



Housekeeping



- Use the Q&A for Questions: Please post any questions in the Q&A. We will do our best to address these during the Q&A section.
- **Closed Captioning:** To use the closed captioning feature, please click "Live Transcript" and then click "Show Subtitles" in the pop-up window.
- Recording Notice: This webinar is being recorded and will be shared with participants after the event.
- **Presentation Materials**: Presentation slides will be shared after the webinar.
- **Portal Technical Issues**: Please send an email to us at FluxxTA@philanthropynw.org.
- **Contact Information**: If you have follow-up questions after the webinar, please email us at thrivingcommunities@philanthropynw.org.



Agenda

What we'll cover today

- **01** Fluxx System Overview
- **O2** Portal Registration and Login Instructions
- **03** Application Details
- **04** Application Submission
- **05** Application Review and Notification



Philanthropy Northwest Thriving Communities

Fluxx Grants Management System
Overview



Fluxx Process Overview







1. Create Account





Welcome to the Philanthropy Northwest Online Grants Portal

Login (all fields required)		
Username	•••1	
Password	••••1	
Sign in		
Forgot Password?		

Welcome to *Philanthropy Northwest's Environmental Justice Thriving Communities Grantmaking Program* portal. If you are interested in applying for funding, please create an organizational profile by clicking the "New Organization Registration" button below. Please note that you will not be able to edit this information after submitting, so please ensure it is accurately entered.

You will receive a validation email within 2 days to confirm your account is set up. Once your account is established, you can log in and complete and submit your application. If your application is successful, this portal will be your primary access point; and include your contract, budget and workplan, and necessary reporting documents.

Thank you for setting up your organizational profile. We look forward to getting to know you!

New Organization Registration

If your organization is already registered in Fluxx with us, you can add additional users by clicking the button below.

New User - Existing Organization

Trouble Logging Into Existing Account?

If you are experiencing login issues or believe you have been locked out, please reach out to Philanthropy Northwest at FluxxTA@philanthropynw.org

OMB Control Number = 2060-0763, Expiration Date = 03/31/2025

This collection of information is approved by OMB under the Paperwork Reduction Act, 44 U.S.C. 3501 et seq. OMB Control Number: 2035-NEW. Responses to this collection of information are voluntary. An agency may not conduct or sponsor, and a person is not required to respond to, a collection of information unless it displays a currently valid OMB control number. The public reporting and recordkeeping burden for this collection of information is estimated to be 40 hours. Send comments on the Agency's need for this information, the accuracy of the provided burden estimates and any suggested methods for minimizing respondent burden to Director, Information Engagement Division; U.S. Environmental Protection Agency (2821T); 1200 Pennsylvania Ave., NW; Washington, D.C. 20460. Include the OMB control number in any correspondence. Do not send the completed form to this address.







2. Eligibility Quiz





Welcome to the Philanthropy Northwest Online Grants Portal

Eligibility Quiz
Have you been suspended or debarred from receiving federal funding to conduct activities as a Grantee or Subgrantee of any department within the federal government?
Select Option ✓
Is your Organization already registered in our Fluxx grantmaking system?
Select Option ✓
Cancel Submit



3.
Register
Organization

3. Register Organization





Welcome to the Philanthropy Northwest Online Grants Portal

Please complete the below form fields for your system registry. This form is for contacts whose organization is not in our system. If your organization is already in our system, please return to the <u>landing page</u> and fill out the shorter Grantee Registration form.

Organiz	ation Information	
Organizat	tion Name*	
Legal Nar	me of Organization	
Acronym	or DBA	
Street Ad	dress 1*	
Street Ad	dress 2	
City*		
Country United Sta	ites	~
State/Pro	vince	
Postal Co	nde (Zin)*	~
. coldi oc	(E)p)	
Is your or	ganizations mailing addr	
		~

*Please note applications will only be accepted from organizations/tribes/entities located in the geography of
Region 10 (eligible organizations in rural and urban areas across EPA's Region 10, which includes Alaska,
Idaho, Oregon, Washington, and 271 tribal nations)

Ineligible Subrecipients include:

- Individuals
- For profit businesses
- State governments

Select the type of organization/entity you identify as:*
Employer Identification Number (EIN)* *Also known as Tax ID
Organization E-mail
Organization Phone
Nebsite or Social Media
Does your organization have a SAM.gov account and registration number?* *For more nformation, please click on this link: https://sam.gov/content/home
~

3.1 Register Organization



Contact Information
Prefix
First Name*
Last Name*
Suffix
Title
Preferred Pronouns
E-mail*
Work Phone*
Cell Phone
Type of Contact for this Organization. Please select all that apply.* Primary Executive Director or CEO Authorized Signer Contact Finance Grant Writer Tribal Leader/Chairperson Support Request
Cancel Submit Request



4.
Follow
Verification
Email
Prompts

4. Follow Verification Email Prompts



r	VA/AI	llcar	Informa [,]	tıor
	$A \subset A A$	USEI	II II OI I I Ia	uoi

Philanthropy Northwest <do-not-reply.grants07-us-east-1@fluxx.io>

to Danielle 🔻

Welcome to Philanthropy Northwest's Environmental Justice Thriving Communities Grantmaking Program (TCGM) Online Grants Portal. We are so glad you are here. You have been assigned a username and password. These credentials allow you to log in at https://philanthropynorthwest.fluxx.io to start the application process.

- User Name:
- Click on the URL to setup your password: https://philanthropynorthwest.fluxx.io/token/0e17b8bc7f412eff10944a1c2805797239c355a1a3703f2c85

Please be sure to read our applicant FAQ and reach out to our program officers with any questions.

Thank you

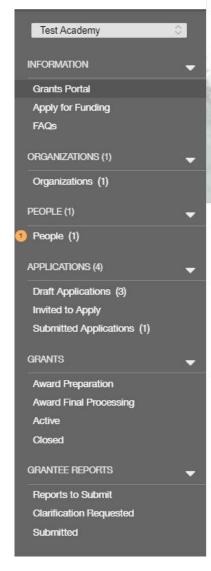
The Philanthropy Northwest Team

5. Complete Application

5. Complete Application









Welcome to the Philanthropy Northwest Online Grants Portal

Welcome

Welcome to Philanthropy Northwest's Environmental Justice Thriving Communities Grantmaking Program portal. We are committed to implementing a transparent and streamlined application process to ensure applicants have a seamless and accessible experience. This portal will be the primary point of communication between Philanthropy Northwest staff and applicants regarding submitted proposals.

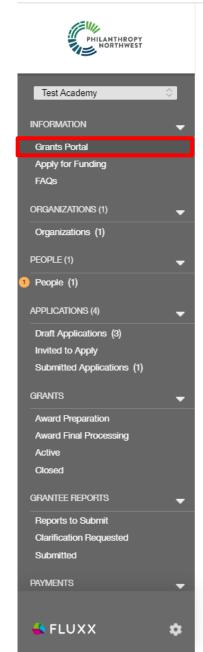
Please make sure you have read our **Request For Application (RFA)**, which includes an application checklist and that you have your required documents available. You will be able to save your application at any point and go back to it as often as you'd like prior to submitting.

Applications will be accepted on a rolling basis between October 2024, and March 2025. However, they will be reviewed in cycles by Philanthropy Northwest staff and peer reviewers. Please also note which types of grants will be available per funding cycle.

Please refer to our website for specific information regarding specific deadlines and available funding types.

5.1 Complete Application





Please refer to our website for specific information regarding specific deadlines and available funding types.

We look forward to working with you!

Quick Links

Request For Application (RFA)

Frequently Asked Questions (FAQ)

Application Template

LOOKING FOR THE APPLICATION? Please select the "Apply for Funding" on the left side of the screen.

HOW TO USE THE PORTAL

HOW TO USE THE PORTAL: Using the left-side menu, you will be able to access the following information.

Information

- . Grants Portal: This is the page you are currently on.
- . Apply for Funding: Go to this page to start a new application.
- FAQs:

Organizations

Organizations: Manage your central organization profile, including contact and institutional information and relevant documents.

People

. People: Update your contact information to ensure we can communicate effectively with you.

Applications

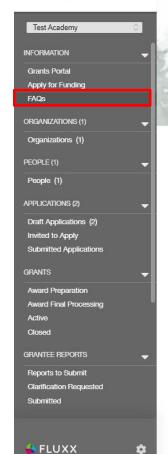
Draft Applications: Update and submit in progress applications for funding consideration.

Inches des Annales

5.2 Frequently Asked Questions









Philanthropy Northwest Frequently Asked Questions

To view our continually updated Frequently Asked Questions, please visit THIS PAGE on our website.

This page answers frequently asked questions about our grant portal, Fluxx. For any additional technical questions please contact us at FluxxTA@philanthropynw.org.

For any questions regarding your application, please contact one of our Thriving Communities program officers:

- · Jacquie Braden, jbraden@philanthropynw.org, Program Officer (Alaska and Oregon), Thriving Communities Program
- Melissa Koepp, mkoepp@philanthropynw.org, Program Officer (Tribes), Thriving Communities Program
- Jason Pretty Boy, jprettyboy@philanthropynw.org, Program Officer (Idaho and Washington), Thriving Communities Program

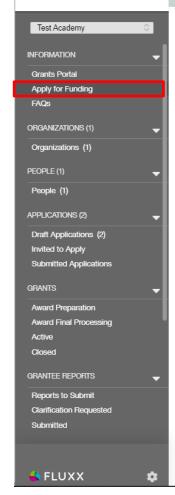
FAQ'S

- ▶ Navigating the Grants Portal
- ► Applying for a Grant

5.3 Apply For Funding







Philanthropy Northwest **Funding Opportunities**

Funding Opportunities

Before starting an application, please make sure you do not already have an application started in the Draft Applications section of this Grants Portal.

The Thriving Communities initiative offers three types of grants. Go here to learn about the different grant opportunities to help determine which is most relevant to your project. The first grant to be launched is Type Three: Project Development Grants.

Type Three (Project Development)

Type Three (Project Development) for up to \$350,000 (2-year project period): These grants for those who already have a strong understanding of the local environmental and/or public health issues, have the required scientifically based results and/or evaluation completed, have already formulated a community-wide plan addressing those issues, and/or are now ready to develop the technical aspects of the project (i.e., implement the project on the ground).

Developing partnerships is an important part of implementing a community plan. Therefore, partnership development can be part of development projects too.

Development project activities can address more than one environmental issue; for example, both lead and asbestos exposure.

Examples of Activities:

- Blueprints for construction or cleanup projects, schematics, and technical development
- . Work to get permits in place for an environmental project
- Smaller land purchases and acquisitions that require less than half of the total grant (up to \$175,000)
- · Implementation of project plans
- Public outreach and education
- Clean up and restoration work

Similar types of projects are also eligible. Please be sure to read through the entire notice of funding opportunity as well as frequently asked questions. If you have further questions, please contact a PNW Program Officer.

Start your application here

5.4 Confirm Eligibility



Test Academy			ID: R-2024-00060
Draft	Submitted	Under Review	Granted
► Table of Contents			

Accessibility Note: If you find the text on this application too small to read comfortably, you can easily follow the steps below to adjust the font size in Google Chrome.

- Click on the three vertical dots (:) in the top-right corner of the browser window to open the Chrome menu.
- Navigate to the Zoom In section. Use the plus (+) button to increase the size of the page.

All fields marked with a red asterisk (*) are required.

Confirm Eligibility

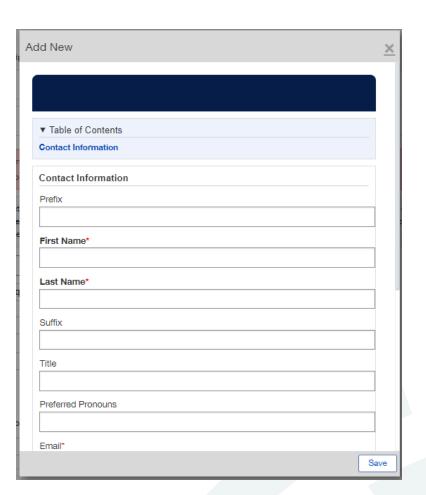
Check the box only if your project does not involve the following activities:

- -Lobbying
- -Legal advice, services, or representation
- -"Inherently religious" activities such as worship, prayer, proselytizing, or religious instruction.
- Confirm Eligibility*

5.5 Select Primary Contact

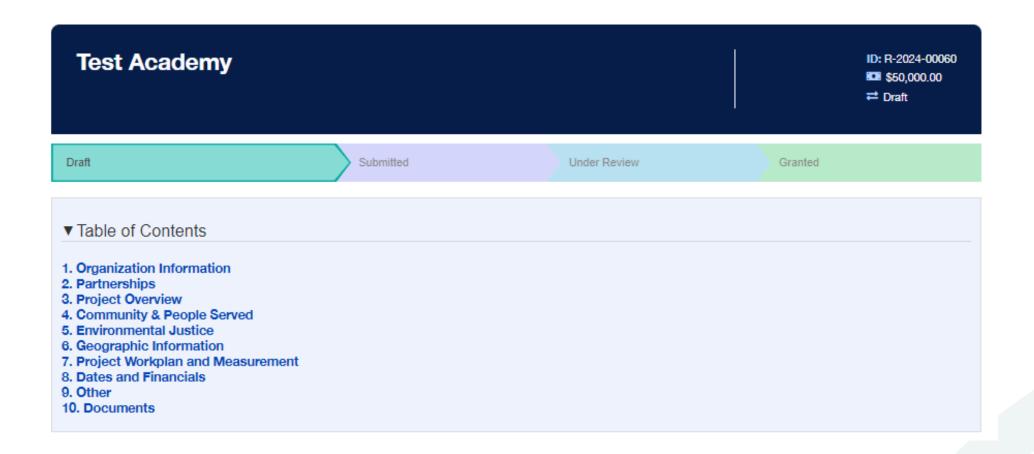


1. Organization I	nformation	
this application and pr	• • • •	tive Director/Authorized Signer Contact below. The Primary Application Contact is the main contact for ized Signor Contact can be the same contact as above or you can add an additional contact to sign panization.
Organization Name*	Test Academy	
Department/Location (if applicable)	Test Academy - headquarters	•
Primary Application Contact*		Add New Add New
Executive Director/Authorized Signer Contact		✓ Add New



5.6 Table of Contents





5.7 Confirm Grant Type



Grant Types:

Please note, not all grant types are available to apply to at all times. The dropdown reflects what types can be applied for during this round.

<u>Type One (Assessment Projects) for up to \$150,000:</u> (1-year project period): focused on gathering information, assessing and understanding the problem(s) before developing a plan.

<u>Type Two (Planning Projects) for up to \$250,000:</u> (1- to 2-year project period): those who already have a strong understanding of the local environmental and/or public health issues and are ready to formulate a community-wide plan to address those issues.

<u>Type Three (Project Development) for up to \$350,000:</u> (2-year project period): those who already have a strong understanding of the local environmental and/or public health issues, have already formulated a community-wide plan addressing those issues, and/or are now ready to develop the technical aspects of the project (i.e., implement the project on the ground).

Grant Type: Please select which grant type you are applying for *

Helpful Things to Know





Save. Save. Save



1. Document Upload



Please attach a project workplan detailing 3-5 project goals/outcomes, associated activities/tasks, and proposed timeline.

OPTIONAL TEMPLATE

Please click the (+) sign below to add attachment.

Uploaded documents can be viewed and edited at the bottom of the application in Section 10. Documents.

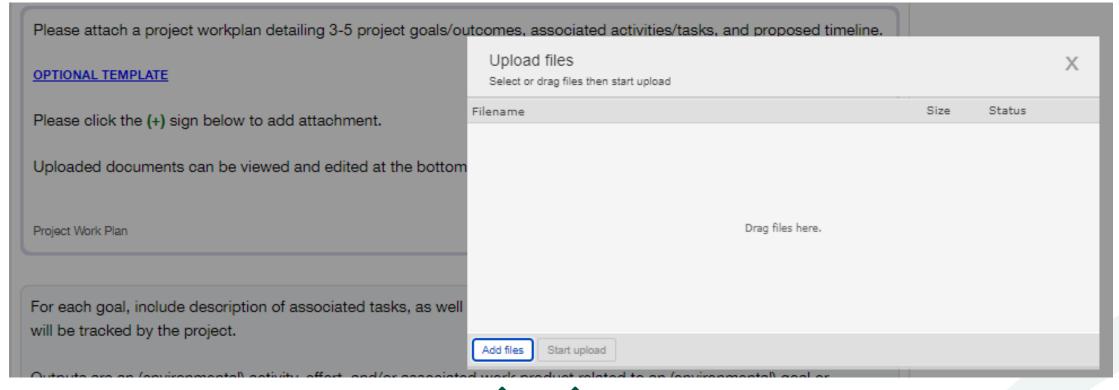
Project Work Plan





2. Document Upload

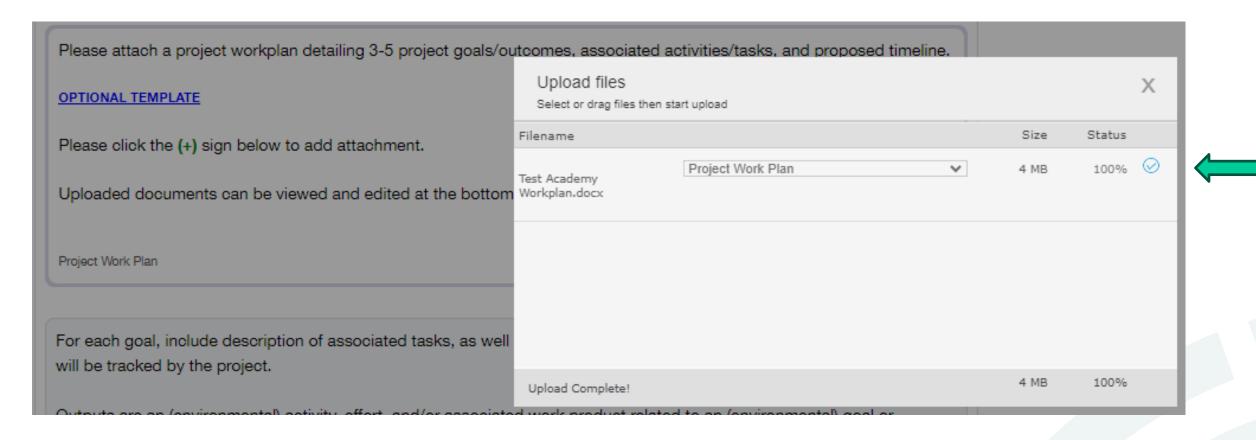




4

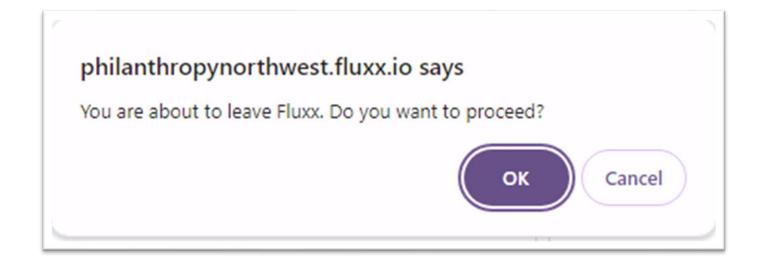
3. Document Upload





4. Outside Links





5 Character Limit Recommendations



roject Executive Summary* rovide a summary of the project. This should include a description of your problem/need statement. Please include the project community/tribal overnment, project location, and how the project will improve or enhance the project community.	
,000 characters maximum	
	21.

6. Dates and Amount Requested

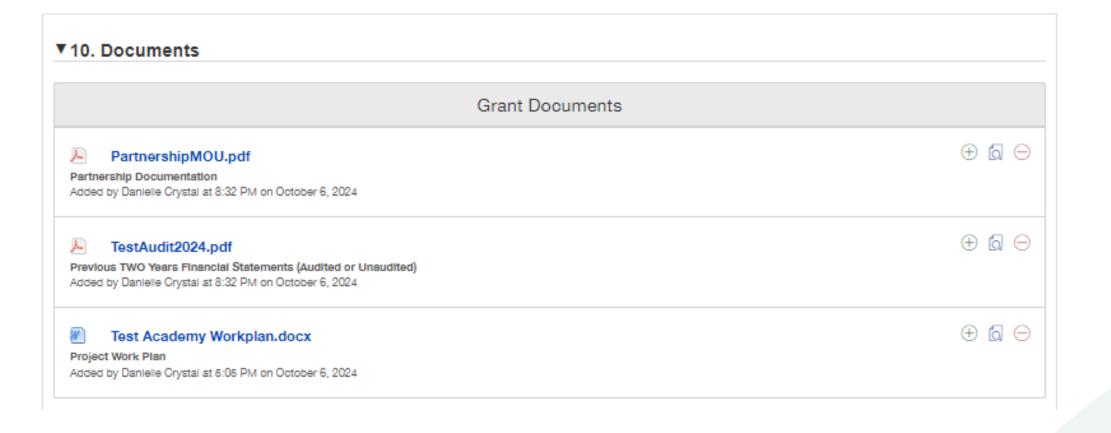


Please refer to the Request for Applications to find the correct Start and End dates.

Proposed Start Date*	mm/dd/yyyy 📰
Proposed End Date*	
Amount Requested*	

7 Uploaded Documents

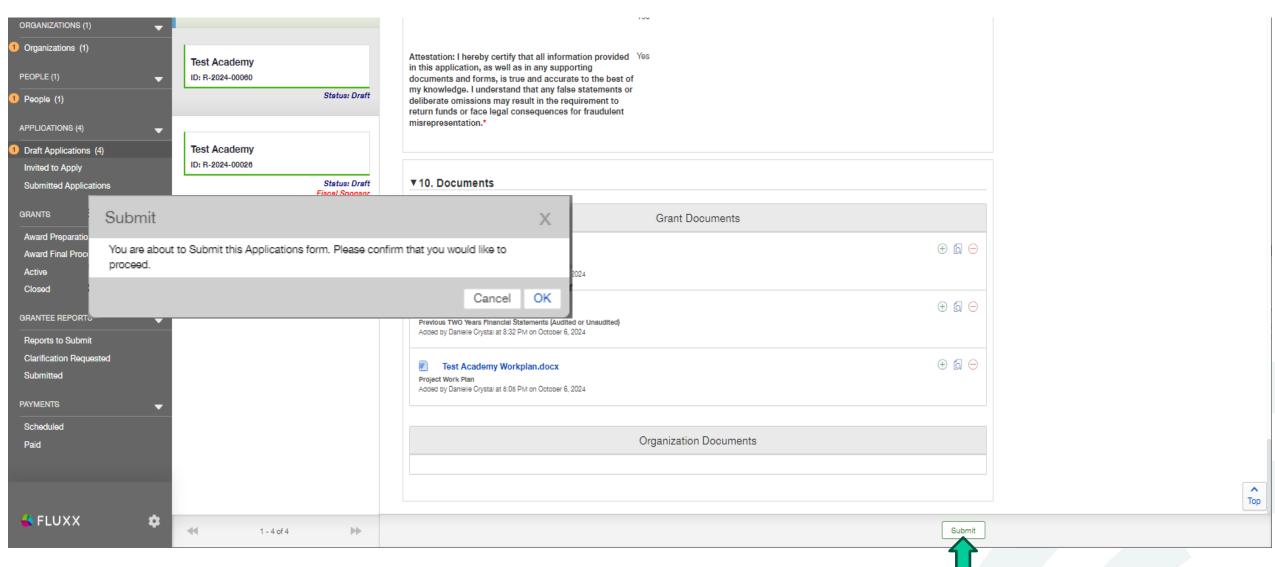




6. Submit Application

6. Submit Application





6.1 Submit Application



Confirmation of Application Receip

· [7]

Philanthropy Northwest <do-not-reply.grants07-us-east-1@fluxx.io>

to me ▼

Dear Danielle.

We have received your application submission. The ID number associated with your application is R-2024-00062. We look forward to reviewing your request. Your application will be entered into our cycle for review. During this time, a group of community reviewers will read and score applications to make funding recommendations. We may be in touch with any questions, so be sure to check your email often.

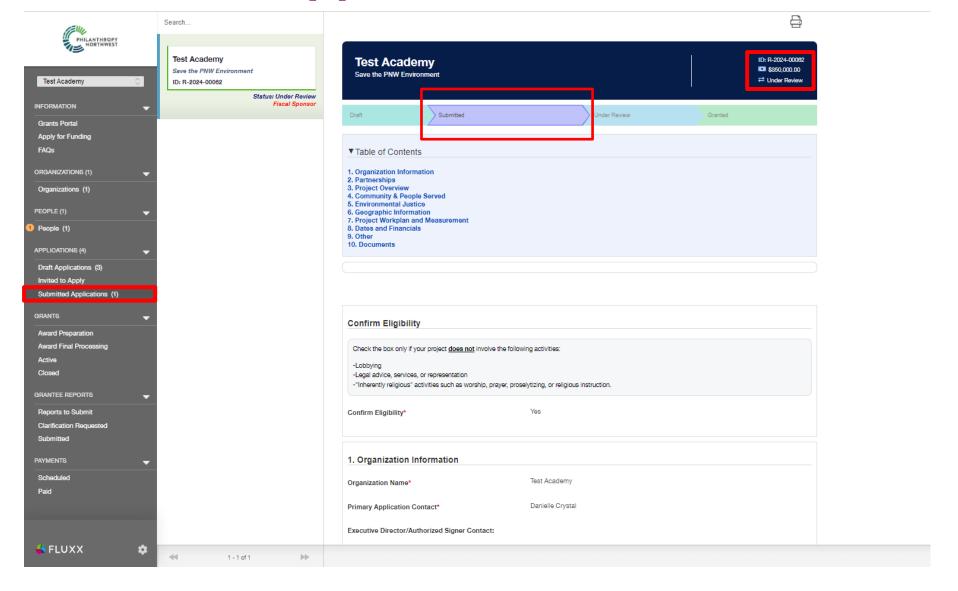
If you have questions, please contact us by replying to this email or check out our website.

Thank you,

The Philanthropy Northwest Thriving Communities team (FluxxTA@philanthropynw.org)

6.2 Submit Application







7. Review and Notification



 Applications will be checked for eligibility and completeness (e.g., required materials provided, entity is eligible, etc.)

> Initial Review

Peer Review

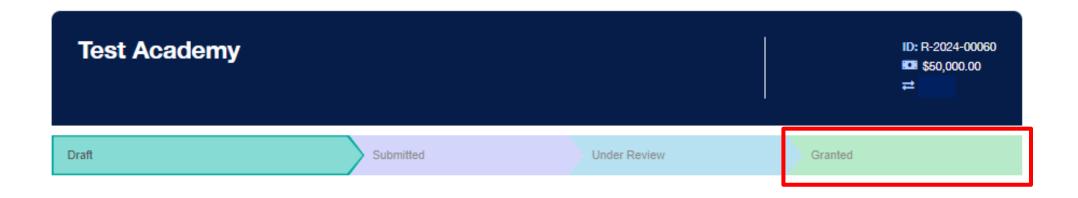
 Eligible applications will move through the peer review process Review scores and align with priorities and distribution goals

> Fund Balancing

*Notification of decision estimated 60-90 days after funding deadline for that round.



7.1 Notification



Support

Application Announcements and Support



Philanthropy Northwest's Thriving Community Website:

- ☐ Sign up for updates/newsletter
- ☐ Frequently asked questions
- ☐ Upcoming webinars
- ☐ Available Office Hours (post webinars) and 1:1 with Program Officers
- ☐ Send any questions to FluxxTA@philanthropynw.org

Thank you!



philanthropynw.org

